PROCEDURE FOR SOURCING OF APPLICATIONS BY CSC ON PM VISHWAKARMA WEBSITE



सूक्ष्म , लघु और मध्यम उद्यम मंत्रालय MINISTRY OF **MICRO, SMALL & MEDIUM ENTERPRISES**





STEP-BY-STEP GUIDE FOR CSC TO REGISTER ARTISANS ON PM VISHWAKARMA WEBSITE

PROCEDURE FOR CSC TO SOURCE APPLICATIONS

Step-1: Open the website <u>https://pmvishwakarma.gov.in/</u> and click on the "login" drop down.



Step-2: From the Login dropdown menu, select the "CSC- View E- Shram Data" option to see E-Shram data available for register in PM Vishwakarma.



Step-3: Log in using your CSC User Name and Password.





DIGITAL SEVA CONNECT		
L Username or Email	Password Enter Captcha Text	
C Not readable! Click Here to refresh Remember me	N	Welcome to Digital Seva Connect Gateway to CSC Network! Digital Seva Connect is a secure authentication system for connecting our users to services available on Digital Seva portal. Enter your username and password here to authenticate your log-in and enjoy seamless
Eorgot password		

Step-4: CSC users can see E-Shram registered applicant details. So they can contact to those applicants and register them in PM Vishwakarma.

CSC- Re	gister Artisan	S					
Sr No	Full Name	Father/Spouse Name	Mobile No	Aadhaar Address	State	District	Disable
i No reco	ords found						
4							•





Step-5: To register Artisans in PM Vishwakarma, CSC Users need select the "CSC- Register Artisans" option from the Login drop down.

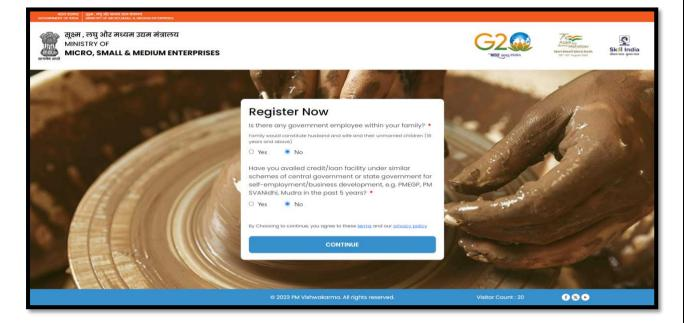


Step-6: Log in using your CSC User Name and Password.

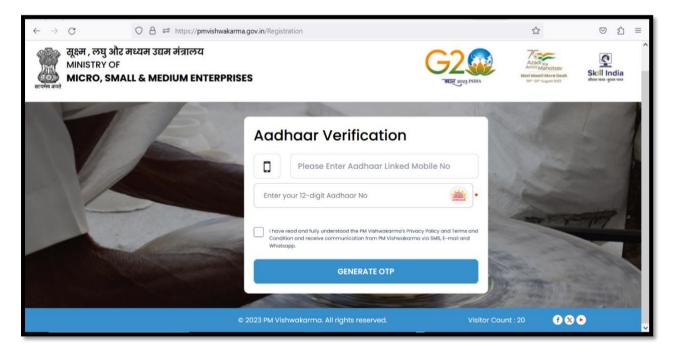
DIGITAL SEVA CONNECT		Depending Depending CSC
1 Username or Email	o _w Password	
8 7 3 <u>u</u> b v	Enter Captcha Text	
${oldsymbol {\cal C}}$ Not readable! Click Here to refresh		Welcome to Digital Seva Connect
Remember me		Gateway to CSC Network!
₹ SICN	LIN	Digital Seva Connect is a secure authentication system for connecting our users to services available on Digital Seva portal. Enter your username and password here to authenticate your log-in and enjoy seamless
Forgot password		access to Digital Seva portal.
care[at]csc[dot]gov[dot]in	🖕 14599 🗳 Digitalseva	Terms & Consistions, Privacy Policy Copyright @ 2022 CBC is Generatives Bankow India Limited. All rights reserved.



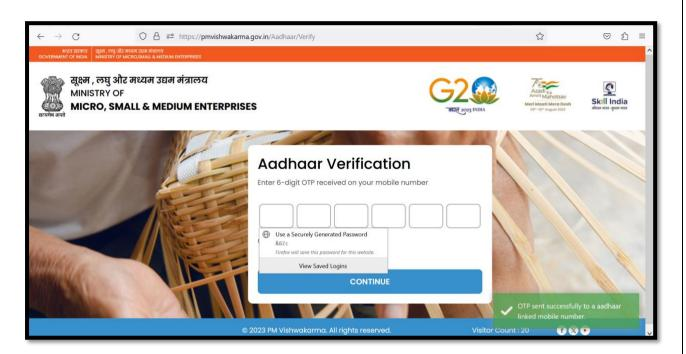
Step-7: Select 'No' in "Is there any government employee within your family?" and "Have you availed credit/loan facility under similar schemes of central government or state government for self-employment/business development, e.g. PMEGP, PM SVANidhi, Mudra in the past 5 years?" and click on 'Continue' button.



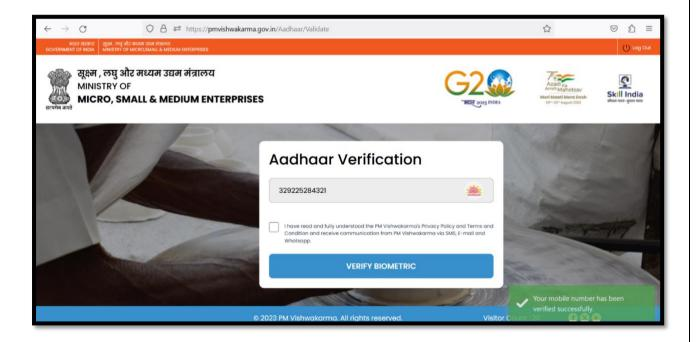
Step8: "Enter Aadhaar Linked Mobile Number" and enter Aadhaar Number of Artisans, click on "OTP" button and do OTP verification received on Aadhaar Linked Mobile Number.







Then Perform Aadhaar authentication using biometric. For Authentication using biometric click on biometric button and do biometric authentication.







Step-9: Fill out the Registration Form. In the Personal Detail Section, the Name, Father/ Spouse name, Date of birth and Gender will be automatically fetched from Aadhaar. Select the marital status, Select the Category (Gen/SC/ST/OBC) of the artisan. Select whether the Artisan is Divyangjan or not, if artisan divyangjan then select type of divyangjan. Select whether the artisan doing business in same state or not and Select whether the artisan belongs to minority category or not, if yes then select the Minority Category.

NECK BRUNKE BRUNENT DF HEDA MANNETHY OF MCHCLSMARL & MEDICAR ENTERPRISES					() tog i
ू सूक्ष्म , रुघु और मध्यम उद्यम मंत्रालय MINISTRY OF MICRO, SMALL & MEDIUM ENTERPRISES			G2	Azadi Ka Armii Mahotsav Meel Maadi Mera Desh 197-397 Augus 2003	Skill India
1 Personal Information	Credit Support Information	3 Scheme Benefits Information	(Declaration		
Personal Details	5				
Full Name *	Father/Spouse Name *	Date Of Birth			
Vikas Rana	Satish Rana	19-03-1997			
Marital Status *	Gender *	Category *			
Select Marital Status	* Male	* Select Social Category		*	
Divyangjan *	Divyangjan Types	Are you doing busin	ess in same state ? *		
Select	* Select	* 🔿 Yes 🍥 No			
Are you doing business in same	e district ? • Minority •	Select Minority			
O Yes 💿 No	O Yes 💿 No	Select		*	
Contact Details					
Mobile Number *	Aadhaar Number *	PAN Card (Optional)			
8630006789	486411303260				

Step-10: In the Contact Detail Section, the Mobile Number and Aadhaar Number will be auto-filled. Enter the Pan Card Number if available.

Contact Details			
Mobile Number * 8630006769	Aadhaar Number * 486411303260	PAN Card (Optional)	





Step-11: In the Family detail section, if ration card number linked with Aadhaar number then ration card number and family details will be auto populated, else enter ration card number to fetch family details, if ration card not available then add family information manually.

Family De	etails			
Ration Card Numb Please provide your ratic family member details	er (Optional) on card number to auto-populate			
Family Member De (Please select family men Please add if any name i	mbers from ration card list above.			+ ADD ROW
Action	Name*	Relationship*	Aadhaar Number	
🗊 Delete 🔸	Test	HUSBAND	* 1818181811811	
	•	*	*	
🛍 Delete 🔺	Test2	SON	* 7828292929209	
	•	*	*	
🛱 Delete 🔹		Select	*	

Step-12: In the Aadhaar Address Detail Section, the Aadhaar address, State, District, and Pin Code will be auto-filled. if the Aadhaar address is same as the Current Address, click on "Same as Aadhaar address." And select whether the artisan comes under gram panchayat or not if yes then select block and gram panchayat,

Aadhaar Address *		State *	
C/o: S/O Sanjay KumarHouse: kh no-33/22Loc: ga	utam colonyvtc: NarelaStreet: gali no	DELHI	Ŧ
District *	Pin Code *		
Select	* 110040	*	
Current Address Same as Aadhaar Address Other	Block *		
Do you come under Gram Panchayat ? *	Select	-	
Ves O No	Select	Ŧ	



If artisans belong to urban area select No in "Do You come under Gram Panchayat" and select ULB Name.

Aadhaar Address			
Aadhaar Address *		State *	
C/o: S/O Sanjay KumarHouse: kh no-33/22Loc: gautam	colonyvtc: NarelaStreet: gali no-10State: Delhipc: 11004	DELHI	¥
District *	Pin Code *		
Select •	*		
Current Address *			
Same as Aadhaar Address O Other			
Do you come under Gram Panchayat ? *	Select Name Of ULB *		
🔿 Yes 💿 No	Select	Ŧ	

Step-13: In the Aadhaar Address Detail Section, If the Aadhaar address is different, select "Other" and select whether the artisans come under gram panchayat or not and enter current address detail.

District *	Pin Code *		
Select	* 110040	Ŧ	
Current Address *			
O Same as Aadhaar Address	Other		
Do you come under Gram Po	inchavat ? *		
Yes O No			
Current Addre	SS		
Current Addres	SS	State *	
	SS	State *	Ŧ
Current Address *		Select	¥
	SS Pin Code•		Ŧ
Current Address *		Select	•
Current Address * District * Select	Pin Code • * Select	Select Block •	
Current Address *	Pin Code • * Select	Select Block •	
Current Address * District * Select	Pin Code • * Select	Select Block •	





Step-14: In the Profession/Trade Details Section, select the Artisan's Profession/Trade Name. Then need to declare that his/her profession/ trade is family profession and select business address, if the business address same as Aadhaar then select "Same as Aadhaar Address", if same as current address then select "Same as Current Address",

Profession/Trade Name Sub Category Barbers (Naa) * Select Sub Category *	Profession/ Trade	Details	
□ I here by declare that my profession/ trade is my family profession * (Mandatory)	rofession/Trade Name *	Sub Category	
	8arbers (Naai)	Select Sub Category	*
	I here by declare that my profession/	' trade is my family profession * (Mandatory)	
usiness Address *	usiness Address *		
Same as Aadhaar Address O Same as Current Address O Other	Same as Aadhaar Address	O Same as Current Address O Other	
			Save N

if business address is different than aadhaar and current address then select Other option and enter business address

Profession/ Trade	Details		
Profession/Trade Name *	Sub Category		
Barbers (Naai)	▼ Select Sub Category	Ŧ	
 I here by declare that my profession, 	trade is my family profession * (Mandatory)		
Business Address *			
O Same as Aadhaar Address	O Same as Current Address 💿 Other		
Business Address Details			
Business State	Business District		
Select	* Select	v	
			Save Next



Step-15: In the Savings Bank Detail Section, select the Artisan's Bank Account Name, enter the IFSC Code, select the Bank Branch Name, and enter the Account Number and confirm it by re- entering the account number.

MINISTRY OF	ere goo famil andwitte Anacom Internation मध्यम उद्यम मंत्रालय NLL & MEDIUM ENTERPRISES			G2 BE RADINA	Azodi wa Azodi wa Antii Mahotsav Meri Macei Macei Desh Bir-Dir Aspar 2003	U tog Out
	Personal Information	2 Credit Support Information	3 Scheme Benefits Information	(4) Declaration		
	Saving Bank Det	ails				
	Name Of Bank *	IFSC Code *	Name Of Branch *			
	Select Account Number*	* Confirm Account Numbe	Select.			

Step-16: In the Credit Support Section, select whether the Artisan requires Credit Support (Yes or May be later), and if credit support is required, enter the amount up to Rs. 1,00,000. If artisans want to take loan in same savings bank/ branch, then in preferred bank/branch to take loan, select same as saving bank account,





Else if artisans want to take loan from different bank branch then select other and select bank and branch from where artisans want to take loan. select purpose of loan and enter existing loan outstanding information if any and enter total monthly family income.

Select Preferred Bank to take loan	
Same As Savings Bank Account	Other
Preferred Bank to take Loan	Preferred Branch to take Loan
Select	* Select *
Loan Purpose :	
(You can Select Multiple if apply)	
Purchase of Equipments	
Working Capital / Operating Expense	S
Business Expansion	
Existing Loan Outstanding (Option	0
Existing Louis Outstanding (Optione	·)
Bank/Lending Institution	
Select	T T
Outstanding Amount (in Rs.)	
Monthly EMI Amount (in Rs.)	
Monthly Lini Arriodite (in Ko.)	
Total Monthly Family Income (in Rs.)	

Step-17: In the Digital Incentive Section, select whether the Artisan have any UPI Id, select Yes or No. If Yes, provide the UPI Id details. Enter the UPI ID linked mobile number if available.

Digital Incentive Details	
You will get Rs I per transaction for Upto Rs 100 per month for your digital transactions	
Are you Digitally Active? * •	
Ves O No	
No of UPI ID *	+ ADD ROW DELETE ROW
UPI Id•	
•	
UPI ID Linked Mobile Number (Optional)	
	Save Next





Step-18: In the Skill Training Section and Tool kit section, read and understand the scheme component benefits.

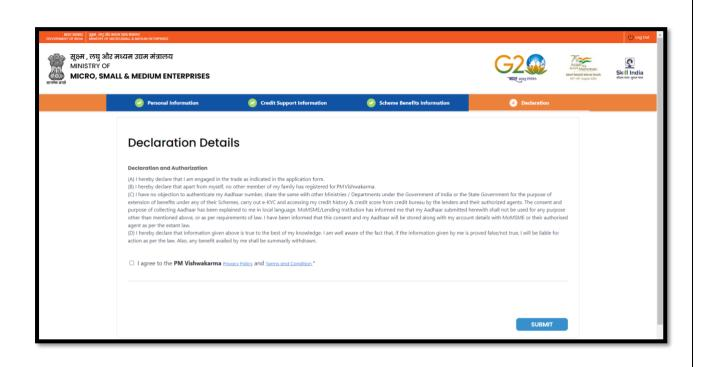
भारत सरकार GOVERNMENT OF INDIA MINISTRY OF MI		() Log Out				
MINISTRY OF	मध्यम उद्यम मंत्रालय ALL & MEDIUM ENTERPRISES			G2 BE DOG NAM	Azadi ka Azadi ka Armit Mahotsav Meri Madhotsav Meri Madhotsav	Skill India aftern vitte -genet tildt
	Personal Information	Credit Support Information	3 Scheme Benefits Information	(4) Declaration		
	Skill Training You are eligible for Skill training fo Basic (5 Days) Skill Training Advance (15 Days) Skill Train TOOI Kit		ıt of Rs. 15,000			

Step-19: In the Marketing Support Section, select different Marketing-related support benefits available under this scheme.

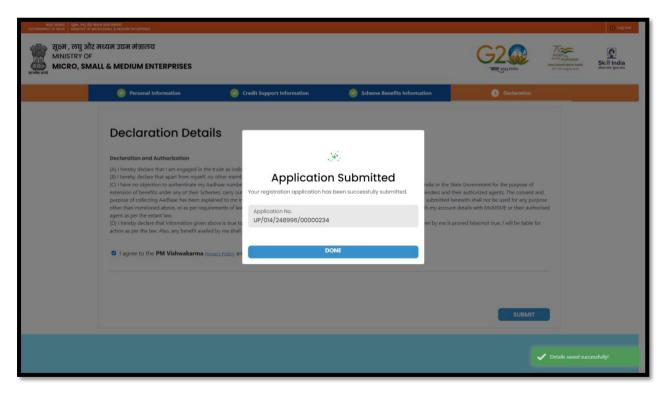
Marketing Support	
Please select the Marketing Support question that apply(ies) to your business expansion (You May Select multiple field options)	
Quality Certification Required ?	
Participate In Exhibitions And Trade Fairs ?	
Logistics support Required ?	
Brand Building Support Required ?	
Save Next	



Step-20: Accept the Declaration and Terms and Conditions



Step-21-: After entering all the required information, click on the Submit Button. A Registration Number will be generated.





THANK YOU



